

INSTITUTO DE INGENIERÍA ENERGÉTICA UNIVERSIDAD POLITÉCNICA DE VALENCIA



CPI, Edificio 8E, Cubo F, 5^a planta, Camino de Vera s/n, 46022 Valencia, Spain

Tel. (34) 963877270, Fax (34) 963877272, Email: energeti@upvnet.upv.es

INSTITUTO DE INGENIERÍA ENERGÉTICA (Institute for Energy Engineering)

Research Publications

WARNING:

The following article appeared in Conference Proceedings or in a scientific Journal. The attached copy is for internal non-commercial research and education use, including for instruction at the authors institution and sharing with colleagues.

Other uses, including reproduction and distribution, or selling or licensing copies, or posting to personal, institutional or third party websites are prohibited. Please refer to the corresponding editor to get a copy



nervue internationale du Froid
international Journal of
refrigeration

International Journal of Refrigeration 30 (2007) 1029-1041

www.elsevier.com/locate/ijrefrig

Assessment of boiling and condensation heat transfer correlations in the modelling of plate heat exchangers

J.R. García-Cascales^{a,*}, F. Vera-García^a, J.M. Corberán-Salvador^b, J. Gonzálvez-Maciá^b

^aThermal and Fluid Engineering Department, Universidad Politécnica de Cartagena, 30202 Cartagena, Murcia, Spain ^bApplied Thermodynamics Department, Universidad Politécnica de Valencia, Spain

Received 4 September 2006; received in revised form 7 November 2006; accepted 9 January 2007 Available online 18 January 2007

Abstract

This paper studies refrigeration cycles in which plate heat exchangers are used as either evaporators or condensers. The performance of the cycle is studied by means of a method introduced in previous papers which consists of assessing the goodness of a calculation method by looking at representative variables such as the evaporation or the condensation temperature depending on the case evaluated. This procedure is also used to compare several heat transfer coefficients in the refrigerant side. As in previous works the models of all the cycle components are considered together with the heat exchanger models in such a way that the system of equations they provide is solved by means of a Newton—Raphson algorithm. Calculated and measured values of the evaporation and the condensation temperatures are also compared. The experimental results correspond to the same air-to-water heat pump studied in other papers and they have been obtained by using refrigerants R-22 and R-290.

© 2007 Elsevier Ltd and IIR. All rights reserved.

Keywords: Refrigeration; Air conditioning; Heat exchanger; Survey; Correlation; Condensation; Heat transfer; Comparison; Experiment

Evaluation des corrélations de transfert de chaleur lors de l'ébullition et de la condensation dans la modélisation des échangeurs de chaleur à plaque

Mots clés : Réfrigération ; Conditionnement d'air ; Échangeur de chaleur ; Enquête ; Corrélation ; Condensation ; Transfert de chaleur ; Comparaison ; Expérimentation

E-mail address: jr.garcia@upct.es (J.R. García-Cascales).

1. Introduction

This work is part of a series that studies the performance of a refrigeration cycle model by estimating cycle parameters such as the evaporation or the condensation

^{*} Corresponding author. Tel.: +34 968 325 991; fax: +34 968 325 999.

Nomenclature					
a_1, a_2, a	₃ a ₄ adjustment correlation parameters	х	vapour quality.		
B_1, B_2 B_0 c_1, c_2, c_3	B_1, B_2 empirical constants in Bogaert and Bölcs correlation boiling number c_1, c_2, c_3 correlation parameters		Greeks α heat transfer coefficient (W/m ² K) β chevron angle (radian) η dynamic viscosity (N s/m ²)		
Co d_1, d_2	C ₃ , C ₄ Yan—Lin correlation coefficients convection number correlation parameters	$egin{array}{c} \eta \ \phi \ ho \end{array}$	enlargement factor density (kg/m³)		
$ \begin{array}{c c} D \\ D_h \\ f \\ f_0, f_1 \\ F \\ Fr \\ G \\ Ge_1, Ge_1 \\ i \\ i \end{array} $	diameter (m) hydraulic diameter (m) friction factor Martin correlation parameters enhancement factor Froude number mass velocity (kg/s m²) Han—Lee—Kim correlation coefficients enthalpy (J/kg) heat transfer coefficients in Wanniarachchi	Subscricts cb cp eq f f g h l	ipts and superscripts convective boiling previously calculated equivalent saturated liquid (liquid phase) saturated vapour (vapour phase) hydraulic laminar liquid liquid only		
Nu p pco Pr q Re S	correlation Nusselt number pressure (Pa) heat exchanger pitch Prandtl number heat flux (W/m²) Reynolds number suppressing coefficient	m nb r sat t tp w *	in the middle of the fluid flow nucleate boiling refrigerant saturation turbulent two-phase flow wall reduced		

temperature. It focuses on the study of the influence of heat transfer coefficient models in plate heat exchanger modelling. This study is justified by the leading role that these heat exchangers now play in certain applications. They are being used intensively mostly due to the great amount of advantages that they have with respect to their competitors. They are easily cleaned, inspected, and maintained and high turbulence can be achieved without great effort, thus the required surface and the volume occupied are much lower than those needed by a shell and tube exchanger for the same duty (high compactness). This justifies their use in many industrial applications. They have been utilised widely in liquid-to-liquid applications and have been used as evaporators and condensers since the last decade basically because of their high effectiveness and low cost [1].

The evaluation of characteristic variables of the cycle such as the evaporation or the condensation temperatures is used to compare several heat transfer coefficients correlations in the refrigerant side. Unlike fin and tube heat exchangers, the secondary fluid resistance (water in this case) is approximately 40% lower than the refrigerant resistance. This makes the calculation of the evaporation or condensation temperatures more sensitive to the correlations used for the refrigerant heat transfer coefficient.

As in previous papers [2,3], the models of all cycle components are considered together, providing a system of equations that is solved by using a Newton—Raphson algorithm. The SEWTLE procedure is used to evaluate the outlet conditions of the heat exchangers [4]. Some experimental data corresponding to an air-to-water heat pump have been used to compare calculated and measured values of the characteristic temperatures mentioned above. The refrigerants used in the experimental facility are R-22 and R-290. The governing equations and the global model used to analyse the refrigeration cycle will not be described here — the interested reader may find a complete description in [4]. The diagrams of the heat pump used to perform the experiment can be found in [2,3].

This paper has been structured as follows. Firstly, a comparative study is carried out describing the heat transfer coefficient used in plate heat exchangers working in single-phase or in two-phase flow, either as evaporators or condensers. Secondly, the experimental results obtained in the heat pump for the evaporation and condensation temperatures are compared with the results provided by the model which is included in the ART[©] code [5]. The methodology described in [2,3] for tube and fin heat exchangers is also applied here and it depends on the element considered, i.e. an evaporator or a condenser.

2. Heat transfer coefficient

Some common heat transfer coefficients applied to the heat transfer characterisation in plate heat exchangers are studied in this section. It focuses on those employed in refrigeration cycles, mostly on the refrigerant side. The amount of available correlations in the existing literature is fairly extensive and, unfortunately, some of these interesting works cannot be described in this paper. The effort made in the characterisation of adiabatic two-phase flow in plate heat exchangers has actually been remarkable [6-10]. Many phenomena and dependencies encountered in the heat transfer coefficient correlations proposed in those references are extrapolable to evaporation or condensation of refrigerants. Correlations developed for subcooled flow boiling heat transfer, such as the one developed by Hsieh-Chiang-Lin in [11] for R-134a in vertical plate heat exchangers, or recent works on vaporisation and condensation inside herringbone plate heat exchanger with enhanced surfaces as [12], should also be highlighted.

In the following sections, a brief review of the singlephase correlations is initially carried out. Then, some twophase correlations used for the characterisation of the evaporation and condensation processes are presented. All of them have been compared in order to have a better picture of their differences and their range of application. The ranges of heat and mass fluxes used to calculate and compare the heat transfer coefficient values correspond to those encountered in the experiment.

2.1. Single-phase flow

Heat transfer coefficient and pressure drop in plate heat exchangers have been investigated for several years, and the amount of work that has been carried out is quite extensive. A general theory or correlation covering all geometrical parameters and combinations of plate heat exchangers does not exist. The large amount of possible combinations which results from the variation of the geometric parameters of the plate heat exchangers makes such a theory almost impossible.

Each investigation should be regarded as a special case whose results are only applicable for the specific geometry and combinations tested. Unfortunately, this investigation cannot present all geometry parameters in detail.

There are more than 30 practical correlations starting with Troupe et al. [13] in 1960, and continuing up to one of the latest correlations published by Muley and Manglik [14] and Muley et al. [15] in 1999. An exhaustive compilation of some of the most important correlations is made by Ayub [16]. In accordance with him, the majority of the correlations could be used for plates of different manufacturers but he recommends the Kumar correlation [17] for quick calculations, and those by Heavner et al. [18], Wanniarachchi et al. [19] and Muley and Manglik [14,15,20] for more elaborated calculations. Some of them are also

recommended by Claesson [21,22], where the Bogaert and Bölcs [23], Martin [24], Muley and Manglik [14], Muley et al. [15] and Muley [20] correlations are compared. The Bogaert and Bölcs [23] correlation is used by plate heat exchanger manufacturers and this is an adaptation of constants and exponents to experimental data for plate heat exchangers with specific geometries. The correlations developed by Muley and Manglik [14], Muley et al. [15] and Muley [20] are an attempt to generalise the Nusselt number correlation, including dependencies of chevron angle and enlargement factor. The Martin [24] correlation is another attempt to generalise the Nusselt number correlation by applying an analogy between heat transfer and pressure drop. This is a semiempirical correlation as several parameters are fitted to experimental data. Throughout this paper, some of the correlations mentioned above, and others commonly used in plate heat exchanger design have been studied and compared.

Force convection heat transfer coefficients are frequently correlated as

$$Nu = c_1 R e^{c_2} P r^{c_3} \left(\frac{\eta_m}{\eta_w} \right),$$

where c_1 , c_2 , and c_3 depend on the plate pattern and geometrical parameters.

In the laminar regime, the flow is generally not fully developed in plate exchanger passages, the Leveque correlation, originally proposed for a circular tube, is proposed by some authors

$$Nu = c_4 \left(\frac{L}{D_{\rm eq}RePr}\right)^{-1/3} \left(\frac{\eta_m}{\eta_w}\right)^{-0.14},\tag{1}$$

where c_4 depends on the thermal boundary conditions and the plate geometry. The dependence on the plate length, L, is reported not to be correct by some authors. As confirmed by their experiments, other researchers have proposed a larger exponent on the Reynolds number [1].

Shah and Wanniarachchi report some values for the coefficients c_i [1] taken from other authors' works. Despite this, some of these correlations are of little practical use for plate heat exchanger design since no specific values of these constants are available in the literature for some plate geometry. It is recommended that the influence of the Prandtl number on the Nusselt number be characterised by an exponent of 1/3 for conservatism. It can tend to 0.4 in the case that simultaneously laminar and turbulent flows take place, as may happen in plate heat exchangers. As customary, the influence of temperature-dependent viscosity is expressed by means of a term of

$$\frac{Nu}{Nu_{\rm CD}} = \left(\frac{\eta_{\rm m}}{\eta_{\rm w}}\right)^n,$$

Values for n and m may be encountered in Shah and Wanniarachchi's paper.

2.1.1. Chisholm and Wanniarachchi correlation

This correlation gives the Nusselt number, Nu, as a function of the Reynolds and Prandtl numbers, and the chevron angle of the plates (β) , being expressed by

$$Nu = 0.724 \left(\frac{6\beta}{\pi}\right)^{0.646} Re^{0.583} Pr^{1/3}, \tag{2}$$

where the Nusselt number is calculated with the hydraulic diameter, D_h , $Nu = D_h h/k$ [25,26,1].

Eq. (2), agrees with the experimental data of Focke et al. [27] within 15% and 20%, for $\pi/6 \le \beta \le 4\pi/6$ and Re > 1000. However, the correlation is commonly extrapolated for higher values of the Reynolds number.

2.1.2. Kim correlation

This correlation is developed by using experimental data from a water-to-water plate heat exchanger in single-phase conditions [28]. It also utilises the hydraulic diameter to calculate the Nusselt number as a function of the Reynolds number, Prandtl number, and chevron angle

$$Nu = 0.295Re^{0.64}Pr^{0.32}\left(\frac{\pi}{2} - \beta\right)^{0.09}.$$
 (3)

It is quite similar to the aforementioned correlation proposed by Chisholm and Wanniarachchi.

2.1.3. Wanniarachchi correlation

Wanniarachchi et al. also investigated the influence of the chevron angle on the heat transfer coefficient in the case of plate heat exchangers [19]. Unlike the correlations mentioned above, they correlated the data with an asymptotic correlation with two parts, laminar and turbulent. According to them, this correlation satisfies all the three flow regions, including the transition region. It is given by

$$Nu = j_{Nu} P r^{1/3} (\eta/\eta_{\rm w})^{0.17}, \tag{4}$$

more reliable experimental data are needed to obtain a firm exponent.

2.1.4. Bogaert and Bölcs correlation

Bogaert and Bölcs experimentally investigated heat transfer coefficient and pressure drop in some plate heat exchangers [23]. The fact that the Prandtl number and the viscosity ratio exponents are not constant is quite interesting. They depend, respectively, on the Prandtl and Reynolds number

$$Nu = B_1 R e^{B_2} P r^{\frac{1}{3}} e^{\left(\frac{6.4}{P_{r+30}}\right)} \left(\frac{\eta}{\eta_{\rm w}}\right)^{\frac{0.3}{(Re+6)^{0.125}}},\tag{6}$$

 B_1 and B_2 being specific empirical constants which are defined for certain plates and a Reynolds number range as follows

$$0 \le Re < 20, \ B_1 = 0.4621, \ B_2 = 0.4621$$

 $Re = 20, \ B_1 = 1.730, \ B_2 = 0$
 $20 < Re < 50, \ B_1 = 0.0875, \ B_2 = 1$
 $Re = 50, \ B_1 = 4.4, \ B_2 = 0$
 $50 < Re < 80, \ B_1 = 0.4223, \ B_2 = 0.6012$
 $Re = 80, \ B_1 = 5.95, \ B_2 = 0$
 $80 < Re, \ B_1 = 0.26347, \ B_2 = 0.7152$

2.1.5. Muley correlation

This correlation [14,15,20] is quite similar to that proposed by Bogaert and Bölcs [23]. Unlike this, Muley developed empirical expressions for the parameters B_1 and B_2 in Eq. (6), which are functions of both the chevron angle and the area enlargement factor. The Nusselt number is defined for two ranges of the Reynolds number, and it is valid for a specific range of chevron angles

$$Nu = 0.44 \left(\frac{6\beta}{\pi}\right)^{0.38} Re^{0.5} Pr^{\frac{1}{3}} \left(\frac{\eta}{\eta_{\rm w}}\right)^{0.14} \text{ for } \left[\frac{\pi/6 \le \beta \le \pi/3}{30 \le Re \le 400}\right],$$
(7)

and for higher Reynolds numbers,

$$\mathit{Nu} = \begin{bmatrix} (0.2668 - 0.0006967 \times 180\beta/\pi + 7.244 \times 10^{5}(180\beta/\pi)^{2}) \\ (20.7803 - 50.9372\phi + 41.1585\phi^{2} - 10.1507\phi^{3}) \\ Re^{[0.728 + 0.0543\sin(4\beta + 3.7)]} Pr^{1/3} \left(\frac{\eta}{\eta_{w}}\right)^{0.14} \end{bmatrix}$$

where j_{Nu} is the asymptotic value calculated as

$$j_{Nu} = \sqrt[3]{j_{Nu,1}^3 + j_{Nu,t}^3},\tag{5}$$

where
$$j_{Nu,1} = 3.65/(90 - 180\beta/\pi)^{0.445}Re^{0.339}$$
 and $j_{Nu,t} = (12.6/(90 - 180\beta/\pi)^{1.142})Re^{[0.646+0.00111(90-180\beta/\pi)]}$.

An exponent of 3 is chosen to achieve an asymptotic variation between the laminar and turbulent region [19]. It is suggested that it is used as a preliminary design tool, since

for
$$\begin{bmatrix} \pi/6 \le \beta \le \pi/3 \\ Re \ge 1000 \end{bmatrix}$$
. (8)

No correlation was given for Reynolds numbers between 400 and 1000. In this paper, Eq. (8) has been used for $Re \ge 400$, a chevron angle of $\beta = \pi/6$, and an enlargement factor (ϕ) equal to 1.17 (the value commonly used for this type of plate heat exchanger).

2.1.6. Martin correlation

Martin developed a semi-theoretical correlation for the heat transfer coefficient and the pressure drop in plate heat exchangers [24]. The hydraulic diameter for the Reynolds and Nusselt numbers definition is as mentioned above. The correlation is developed by extending the Leveque theory into the turbulent region, thus

$$Re_{\rm h} = \phi Re$$
,

 $Nu_{\rm h} = \phi Nu$,

in a way that the Nusselt number is given as

$$Nu_{\rm h} = 0.122 Pr^{1/3} \left(\frac{\eta_m}{\eta_w}\right)^{1/6} \left(fRe^2 \sin 2\beta\right)^{0.374}, \tag{9}$$

where f is the friction factor which is defined using the distance between the ports of the plate heat exchangers and is given by the following correlation

$$\frac{1}{\sqrt{f}} = \frac{\cos \beta}{\left(0.18 \tan \beta + 0.36 \sin \beta + f_0/\cos \beta\right)^{1/2}} + \frac{1 - \cos \beta}{\sqrt{3.8f_1}},\tag{10}$$

where f_0 and f_1 are defined as in [21,22,24], and are functions of the range of the Reynolds number as

$$Re_{h} < 2000 \Rightarrow \begin{cases} f_{0} = \frac{64}{Re_{h}} \\ f_{1} = \frac{597}{Re_{h}} + 3.85 \end{cases}$$

$$Re_{h} \ge 2000 \Rightarrow \begin{cases} f_{0} = (1.8\log_{10}Re_{h} - 1.5)^{-2} \\ f_{1} = \frac{39}{Re_{h}^{0.289}} \end{cases}$$
(11)

The range of validity of the Martin correlation for the Nusselt number is not explicitly given in the original reference. According to Claesson, who varied the Reynolds number between 400 and 10,000, this correlation has a wider applicability due to the possibility of adjusting to experimental data [22].

To illustrate the previous definitions, Fig. 1 compares the correlations introduced above. The Gnielinski correlation [29], which is commonly used for the heat transfer coefficient estimation in tubes, has also been depicted for the sake of comparison. The geometry of plate heat

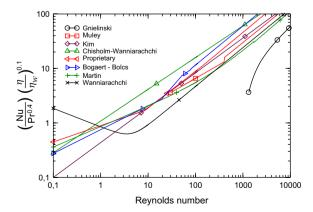


Fig. 1. Nusselt number versus Reynolds number.

exchangers and the properties of the flow have been kept constant throughout all the calculations. The correlations have been represented in the form of $Nu/Pr^{0.4}(\eta/\eta_w)^{0.1}$ as functions of the Reynolds number, Re. A proprietary correlation developed by the authors has been included for the sake of comparison.

2.2. Boiling

Boiling inside tubes is dominated by two phenomena: convective boiling and nucleate boiling. Although many boiling correlations have been developed for the characterisation of heat transfer and pressure drop in plate heat exchanger, there is no clear agreement on which effect is dominant. It seems to have been accepted that at high heat fluxes or low qualities, nucleate boiling has a larger influence than convective boiling [30–32]. There are some differences for small plate heat exchangers, for example the heat transfer coefficient seems to be independent from the heat flux as the mechanism of nucleate boiling is dominant and gravity effects are less important [33–35]. Otherwise, the heat transfer coefficient, as in the case of tubes, can be formulated by using either superposition or asymptotic models (which include both convective and nucleate boiling effects) or with enhancement models. The latest simply correct a single-phase correlation with an enhancement factor that accounts for the effect of heat transfer, pressure drop of the refrigerant, heat fluxes, saturation pressure, vapour quality, and so forth. Some correlations also regard the influence of geometric parameters as in the case of single-phase. They prove that variables such as the chevron angle, the pitch, and the hydraulic diameter should not be forgotten in the correlations [16,34]. Models considering the flow pattern are not usual, Gradeck and Lebouché showed that at low gas fluxes two main patterns may be encountered, i.e. stratified at low liquid fluxes and bubbly at high liquid fluxes [6]. Other papers [36] have contributed to a better understanding of the boiling heat transfer coefficient for three different refrigerants: R-134a, R-407C, and R-410A. Some of these correlations are studied in what follows.

2.2.1. Yan and Lin correlation

Yan and Lin investigated flow boiling of R-134a in a single channel plate heat exchanger and reported a correlation for the local heat transfer coefficients [37]. Their results indicate that the evaporation heat transfer coefficient of R-134a in plate heat exchangers is quite different from that in circular pipes, particularly in the convection dominated regime at high vapour qualities. Specifically, at a vapour quality higher than 0.45, the heat transfer coefficient increases almost exponentially with the quality. In accordance with their data, the heat transfer coefficient can be expressed as

$$\left(\frac{\alpha_{\rm tp}D_{\rm h}}{\lambda_{\rm f}}\right)Pr_{\rm f}^{-1/3}Re^{0.5}Bo_{\rm eq}^{-0.3} = 1.926\,Re_{\rm eq},\tag{12}$$

which is valid for a Reynolds range of $2000 < Re_{eq} < 10,000$.

In this correlation, $Re_{\rm eq}$ and $Bo_{\rm eq}$ are respectively the equivalent Reynolds and boiling numbers, in which an equivalent mass flux is used in their definitions

$$\begin{split} Re_{\rm eq} &= \frac{G_{\rm eq}D_{\rm h}}{\eta_{\rm f}}, \\ Bo_{\rm eq} &= \frac{q_{\rm w}''}{G_{\rm eq}i_{\rm fg}}, \\ G_{\rm eq} &= G \left[1 - x + x \left(\frac{\rho_{\rm f}}{\rho_{\rm g}}\right)^{1/2}\right]. \end{split}$$

Heat transfer correlation can be expressed with the Nusselt number of the refrigerant as

$$Nu_{\rm r} = 1.926 P r_{\rm f}^{1/3} B o_{\rm eq}^{-0.3} R e_{\rm eq}^{0.5} \left[(1 - x) + \left(\frac{\rho_{\rm f}}{\rho_{\rm g}} \right)^{0.5} \right]$$
for $2000 < Re_{\rm eq} < 10000$. (13)

They show, in this case, that at low heat fluxes the heat transfer coefficient depends on vapour quality, contrary to what Han, Lee, and Kim observed for R-410A at high fluxes. They do not show any important influence of heat flux and saturation pressure on the heat transfer coefficient, stating that at low heat fluxes (11 kW/m²) boiling is largely suppressed. After its publication, this correlation was modified considering Webb and Paek's suggestion [38] in such a way that

$$lpha_{
m r,l} = 0.2092 igg(rac{\lambda_{
m f}}{D_{
m h}} igg) Re^{0.78} Pr^{1/3} igg(rac{\eta_{\it m}}{\eta_{
m w}} igg)^{0.14},$$

and the boiling number by $Bo = q/Gi_{fg}$.

They observed that the effect of mass flow rate is negligible on the heat transfer coefficient. However, it is slightly affected by changes in saturation pressure and increases almost linearly with heat flux.

2.2.3. Han, Lee, and Kim correlation

Han—Lee—Kim developed a correlation based on experiments with refrigerants R-22 and R-410A. They varied the mass flow rate of refrigerant, the evaporating temperature, the vapour quality, and the heat flux [34]. Several chevron angles and pitches were also studied. In this case, the Nusselt number is given by

$$Nu = Ge_1Re_{eq}^{Ge_2}Bo_{eq}^{0.3}Pr^{0.4},$$

where the coefficients Ge_1 and Ge_2 are functions of the heat exchanger geometry, unlike the Hsieh-Lin correlation presented above

$$\begin{split} Ge_1 &= 2.81 \left(\frac{p_{\rm co}}{D_{\rm h}}\right)^{-0.041} \left(\frac{\pi}{2} - \beta\right)^{-2.83}, \\ Ge_2 &= 0.746 \left(\frac{p_{\rm co}}{D_{\rm h}}\right)^{-0.082} \left(\frac{\pi}{2} - \beta\right)^{0.61}, \end{split}$$

$$\alpha_{\rm r} = \begin{cases} 4.36 \frac{\lambda_{\rm f}}{D_{\rm h}} P r_{\rm f}^{1/3} (1-x)^{-0.5} \left(C_1 R e_{\rm eq} + C_2 \right) (C_3 B o + C_4), & \text{if } x \le 0.7 \\ 4.36 \frac{\lambda_{\rm f}}{D_{\rm f}} P r_{\rm f}^{1/3} (1-x)^{-0.5} \left(C_1 R e_{\rm eq} + C_2 \right), & \text{otherwise} \end{cases}, \tag{14}$$

where $C_1 = -0.0124G^{-0.368}$, $C_2 = 1.49G^{0.514}$, $C_3 = -1166x + 1028$, and $C_4 = 0.53e^{0.931x}$.

Thus, the effect of heat flux is neglected at vapour qualities above x = 0.7 [39]. In the work carried out in this paper, the original expression (Eq. (13)) has been used, multiplied by a factor of 8 after adjusting it to the experimental results obtained. However, the results obtained with Eq. (14) are not satisfactory at all.

2.2.2. Hsieh and Lin correlation

The correlation proposed by Hsieh and Lin is based on the experimental data obtained for R-410A [40]. The experiments were performed for several mass flow rates, heat fluxes, and system pressures in a heat exchanger characterised by a chevron angle of $\pi/3$

$$\alpha_{\rm r,sat} = \alpha_{\rm r,l} 88Bo^{0.5},$$

where the all-liquid non-boiling heat transfer coefficient, $\alpha_{\rm r,l}$, is determined from an empirical correlation proposed for R-410A

where $Bo_{\rm eq}$ and $Re_{\rm eq}$ are defined as before. They also show a slight increase of the heat transfer coefficient with the mass flow rate which is higher for low chevron angles. Furthermore, they show that the heat transfer coefficient decreases with temperature and only increases a little with vapour quality. Heat flux has almost no effect, as only at low heat fluxes certain increases of the coefficient are reported. It should be noticed that the values of the heat fluxes are much lower than those used by Hsieh and Lin [40].

2.2.4. Adapted Thonon correlation and asymptotic correlation

The authors propose two different correlations. The first one is inspired by that proposed by Thonon et al. in [41,32]. Unlike Thonon's paper, the maximum value between the nucleate and the convective boiling contributions is chosen as the heat transfer coefficient

$$\alpha_{\rm r} = \max\{\alpha_{\rm nb}, \alpha_{\rm cb}\}. \tag{15}$$

Thonon originally used the product of the boiling and the Lockhart—Martinelli parameters (BoX_{tt}) as criterion for the transition between nucleate boiling and convective evaporation.

The second one is an asymptotic model with the exponent n = 2, as suggested by Kutateladze [42], such that the heat transfer coefficient is given by

$$\alpha_{\rm r} = \left\{ \alpha_{\rm nb}^2 + \alpha_{\rm cb}^2 \right\}^{1/2},\tag{16}$$

which uses, as in the previous case, the following nucleate and convective boiling coefficients

$$egin{aligned} &lpha_{\mathrm{cb}} = Flpha_{\mathrm{f}}, \ &lpha_{\mathrm{nb}} = Slpha_{\mathrm{pb}}, \ &F = \left(a_1 + rac{a_2}{X_{\mathrm{tt}}}
ight)^{a_3}, \ &S = \left(1 + a_4Re_{\mathrm{f}}F\right)^{-1}. \end{aligned}$$

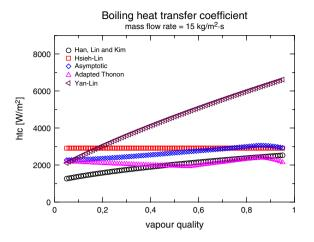
The single-phase correlation used in the convective contribution is a suitable equation adjusted for plate heat exchangers (e.g. Bogaert and Bölcs). In the case of the nucleate boiling contribution, the Cooper correlation has been used [43]. The parameters in the enhancement and suppression factors can be obtained by correlating them with experimental results.

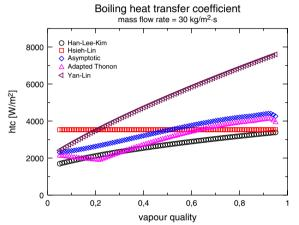
The heat transfer coefficient correlations presented above have been compared in Figs. 2 and 3. The values gathered in these figures correspond to the coefficients as a function of the vapour quality for several mass flow rates (15, 30 and $60 \text{ kg/m}^2\text{s}$) and heat fluxes (5000, 10,000 and 15,000 W/m²), covering a wide range of practical cases. The evaporation pressure considered in the calculations is p = 5 bar, the hydraulic diameter is $D_h = 3.5 \times 10^{-3}$ m, and the refrigerant studied is R-410A. During the numerical calculations, the ranges for these representations have been chosen by taking into account the values that these variables have. From the figures, the low influence of the mass flow rate in correlations such as Han-Lee-Kim and Hsieh-Lin can be observed. Similarly, the heat flux has a slight effect on the values provided by the Han-Lee-Kim correlation. This influence is more important in other correlations, mostly in the adapted Thonon correlation and the asymptotic correlation.

2.3. Condensation

Two main phenomena affecting the flow pattern in condensation are gravity and shear stress and these make some difference in the way correlations are developed. As in the evaporation case, there are correlations based on enhancing single-phase correlations by means of a multiplier. In this way, the condensation heat transfer coefficient is correlated as a function of the Reynolds and the Prandtl numbers through an expression of the form

$$Nu = ARe^b Pr_f^c, (17)$$





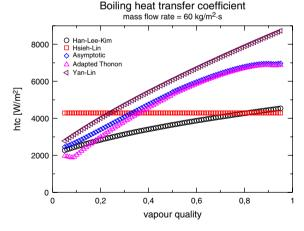
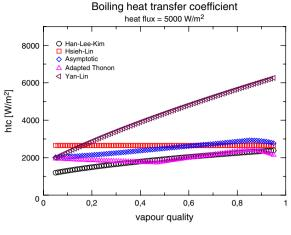
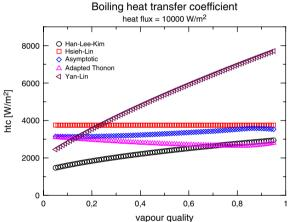


Fig. 2. Heat transfer coefficient at different mass flow rates (15, 30 and 60 kg/m²s) and constant heat flux $q = 6000 \text{ W/m}^2$.

where *A*, *b* and *c* are correlated with experimental data. Some correlations can be highlighted: Thonon and Bontemps's work on hydrocarbons [44]; Yan et al. on R-134a [45]; or Würfel and Ostrowski's work which studies





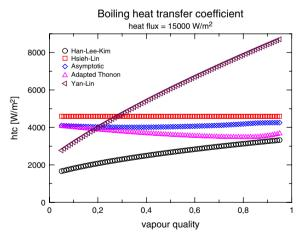


Fig. 3. Heat transfer coefficient at different heat fluxes (5000, 10,000 and 15,000 W/m²) and constant mass flow rate $m = 15 \text{ kg/m}^2\text{s}$.

the condensation of *n*-heptane and the influence of different plates combinations [46].

In other cases, it is proposed that the Reynolds number be evaluated by using an equivalent mass flow rate, $G_{\rm eq}=G[1-x+x(\rho_{\rm f}/\rho_{\rm g})^{1/2}]$, which takes into account the effect of the mass flux, the vapour quality, and the condensation pressure. Furthermore, other correlations include the effects of the heat flux [47] or the effect of the chevron angle [48] by introducing the boiling number or the angle in the expressions, respectively.

2.3.1. Yan. Lio. and Lin correlation

Yan—Lio—Lin studied the condensation heat transfer coefficient and the friction pressure drop of R-134a in vertical plate heat exchangers [45]. They studied the influence of mass flux, heat flux, system pressure, and vapour quality for a chevron angle of 60°. They suggested the following correlation for the condensation heat transfer coefficient

$$\alpha_{\rm r} = 4.118 \left(\frac{\lambda_{\rm f}}{D_{\rm h}}\right) Re_{\rm eq}^{0.4} Pr_{\rm f}^{1/3},$$
(18)

where
$$Re_{eq} = (G_{eq}D_h/\eta_f)$$
, and $G_{eq} = G[1 - x + x(\rho_f/\rho_g)^{1/2}]$.

The condensation heat transfer coefficient increases slightly with the mass flow rate and the heat flux, with the effect of the heat flux being less important. It decreases as the refrigerant is condensing. Some abrupt changes in the heat transfer coefficient have been reported at certain vapour qualities ($x \approx 0.6$), they were explained by a change from turbulent to laminar flow due to a smaller vapour flow rate as it disappears. However, increasing condensation pressure makes the heat transfer increase.

2.3.2. Shah-modified-correlation

This correlation is a modified version of that proposed by Shah for film condensation inside tubes [49]. In the original formulation, the heat transfer coefficient is equal to the liquid heat transfer coefficient enhanced by means of a multiplier, in this case, the correlation proposed is

$$\alpha = c_1 R e_{\rm f}^{c_2} P r_{\rm f}^{c_3} \frac{\lambda_{\rm f}}{D_{\rm h}} \left((1 - x)^{d_1} + \frac{3.8 x^{d_2} (1 - x)^{0.04}}{p^{*0.38}} \right). \tag{19}$$

The differences between this correlation and that initially proposed by Shah are in the parameters of the single-phase heat transfer coefficient c_1 , c_2 , and c_3 and the enhancement factor parameters d_1 and d_2 . These can be adjusted by considering a convenient experimental database.

2.3.3. Kuo, Lie, Hsieh, and Lin correlation

This correlation has been developed by using experimental data on R-410A in vertical plate heat exchangers [50,47]. The heat transfer coefficient is given by

$$\alpha_{\rm tp} = \alpha_{\rm f} \left[0.25 Co^{-0.45} F r_{\rm f}^{0.25} + 75 Bo^{0.75} \right],$$

where $\alpha_{\rm f}=0.2092(\lambda_{\rm f}/D_{\rm h})Re_{\rm f}^{0.78}Pr_{\rm f}^{1/3}(\eta_{\rm fm}/\eta_{\rm fw})^{0.14},~Co=(\rho_{\rm g}/\rho_{\rm f})(1-x/x)^{0.8},~Fr_{\rm f}=G^2/\rho_{\rm f}^2gD_{\rm h},~Bo=q/Gi_{\rm fg},~Re_{\rm eq}=G_{\rm eq}D_{\rm h}/\eta_{\rm f},~{\rm and}~{\rm the~equivalent~mass~flow~rate~has}$ the same definition as above, $G_{\rm eq}=G(1-x+x(\rho_{\rm f}/\rho_{\rm g})^{0.5}).$

The heat transfer coefficient increases when the mass flow rate and the heat flux increase. In the case of mass flow, the effect is greater at higher vapour qualities and it is lower at low qualities than at high qualities. The abrupt change in the coefficient, noticed for R-134 at a certain vapour quality, is not found for R-410A. The effect of pressure on the heat transfer coefficient is negligible, as happens for R-134a in the above correlation. This coefficient is slightly influenced by heat flux, increasing somewhat with it. It also increases with mass flow rate and presents larger values at low vapour qualities. This effect is higher as the fluid condenses.

2.3.4. Han, Lee, and Kim correlation

They proposed a similar correlation to that which they had proposed for evaporation in plate heat exchangers [48]. The refrigerants used in the experiments were R-22 and R-410A and they varied the mass flux, the condensation temperature and the vapour quality. This was done for chevron angles of 45°, 35°, and 20°. Again, the proposed heat transfer coefficient has the form

$$Nu = Ge_1Re_{\rm eq}^{Ge_2}Pr^{1/3},$$

where the coefficients Ge_1 and Ge_2 are functions of the heat exchanger geometry, unlike the condensation correlations presented above. In this case, the expressions of the coefficients Ge_1 and Ge_2 are

$$\begin{split} Ge_1 &= 11.22 \bigg(\frac{p_{\rm co}}{D_{\rm h}}\bigg)^{-2.83} \bigg(\frac{\pi}{2} - \beta\bigg)^{-4.5}, \\ Ge_2 &= 0.35 \bigg(\frac{p_{\rm co}}{D_{\rm h}}\bigg)^{0.23} \bigg(\frac{\pi}{2} - \beta\bigg)^{1.48}, \end{split}$$

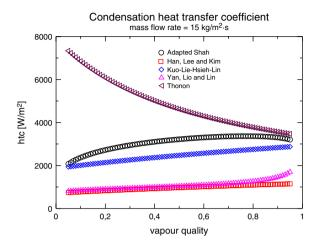
They show that the heat transfer coefficient is slightly affected by the mass flow rate and the condensation temperature. When the chevron angle is smaller, the effect is larger. On the other hand, the coefficient decreases as the refrigerant condenses (decreasing vapour qualities). In this case, the heat fluxes are not as big as in previous correlations.

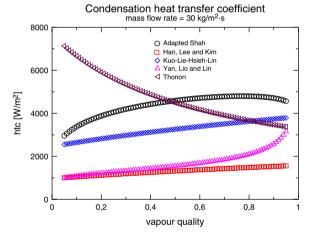
2.3.5. Thonon correlation

Thonon and Bontemps proposed a correlation for the heat transfer coefficient for pure hydrocarbons (pentane, butane, and propane) and mixtures of hydrocarbons (butane + propane) [44]. They studied operation pressures from 1.5 to 1.8 bar, identifying two different condensation mechanisms or effects for pure fluids. At low Reynolds numbers, condensation is almost filmwise and the heat transfer coefficient decreases with increasing Reynolds number. This is contrary to what happens at high Reynolds numbers, in which case the coefficient increases slightly. The correlation proposed for pure fluids is

$$\alpha = \alpha_{\rm lo} 1564 Re_{\rm eq}^{-0.76}. \tag{20}$$

where $Re_{\rm eq}$ is evaluated as in previous sections. They checked that the three hydrocarbon fluids have a similar behaviour as their physical properties are quite similar.





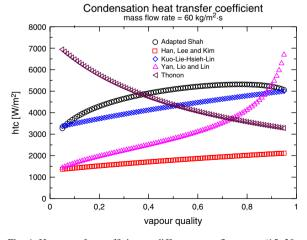


Fig. 4. Heat transfer coefficient at different mass flow rates (15, 30 and 60 kg/m²s) and constant heat flux $q = 6,000 \text{ W/m}^2$.

The heat transfer coefficient correlations presented above are compared in Figs. 4 and 5. They vary with the vapour quality at several mass flow rates (15, 30 and $60 \text{ kg/m}^2\text{s}$) and heat fluxes (5000, 10,000 and 15,000 W/m²), covering a wide range of practical cases. They correspond to the values encountered in the calculations carried out throughout this study. The evaporation pressure considered in the calculations is p = 20 bar, the hydraulic diameter is $D_h = 3.5 \times 10^{-3} \text{ m}$, and the refrigerant studied is R-410A.

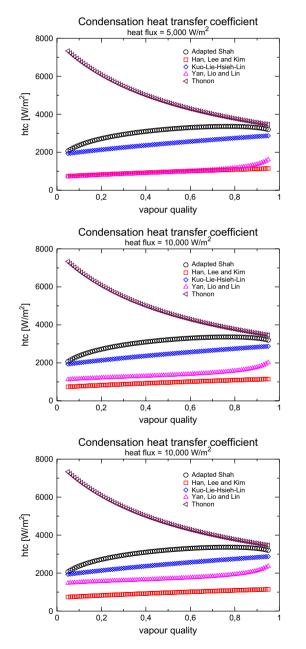


Fig. 5. Heat transfer coefficient at different heat fluxes (5000, 10,000 and 15,000 W/m²) and constant mass flow rate $m = 15 \text{ kg/m}^2\text{s}$.

The adapted Shah and Kuo-Lie-Hsieh-Lin correlations are more influenced by mass flow rate changes than the others. The Yan-Lio-Lin correlation provides high values for the heat transfer coefficient at high mass flow rates, when the vapour quality approaches 1. A different trend is observed in the Thonon correlation where the heat transfer coefficient increases as the fluid condenses and the vapour quality has values nearer to 0.

3. Experimental results versus calculated results

Several measurements were carried out, some of them with R-22 and others with R-290. Furthermore, two plate heat exchangers have been studied: one with 38 plates and another with 46 plates. Both of them have L passages and a pitch of 2.35 mm. They worked in counter-current mode in the condensation case and in co-current mode in the evaporation case. From the different data compiled during the data acquisition campaign, this analysis only considers the evaporation and condensation temperatures.

3.1. Boiling case

The experimental tests have been run following the modelling procedure described in [2] and using the previously mentioned ART $^{\odot}$ code. The results obtained have been produced utilising the correlations presented above namely Han–Lee–Kim, Hsieh–Lin, Yan–Lin, Cooper, and two adapted versions for plate heat exchangers (the Thonon correlation [32,41] and an asymptotic correlation [51]). The comparison between the experimental results and the calculated values for these correlations is displayed in Figs. 6–8. Lines corresponding to ± 2 $^{\circ}$ C have been depicted simply for the sake of clarity. Good agreement is encountered between the experimental and the computational results. It is remarkable that a correlation such as the Cooper correlation provides such good results. This shows that nucleate boiling

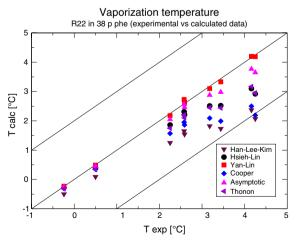


Fig. 6. Experimental results versus numerical results.

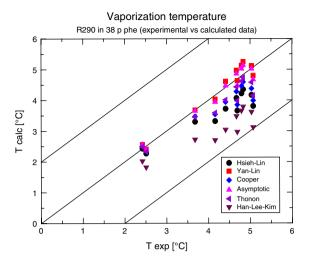


Fig. 7. Experimental results versus numerical results.

plays an important role, at least under the conditions in which the experiments have been performed.

3.2. Condensation case

Similarly to what has been done in the previous study with the evaporation temperature, the condensation temperature is the variable examined to assess the agreement between the condensation correlations and the experimental data. The methodology applied to model the experiments is the same as that introduced in [3]. As in that case, the model does not consider wet wall conditions in the desuperheating region. Its effect in the condensation temperature calculation is also practically negligible. The comparison between the experimental results and the calculated values is displayed in Figs. 9–11. Lines corresponding to $\pm 5\,^{\circ}$ C differences have been depicted for the sake of comparison

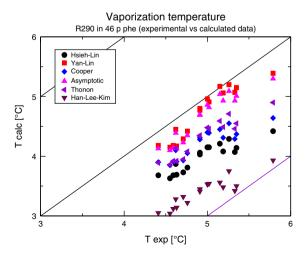


Fig. 8. Experimental results versus numerical results.

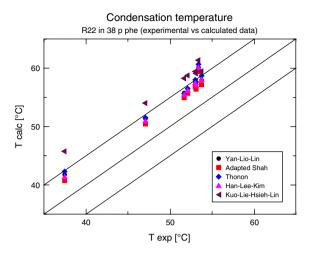


Fig. 9. Experimental results versus numerical results.

and clarity. Good agreement is also observed between the experimental data and most of the calculated values.

4. Conclusions

This paper closes a series of papers that study the behaviour of a model for the characterisation of refrigeration equipments by means of the evaporation or condensation temperature, depending on the case. It focuses on the study of heat transfer in plate heat exchangers, comparing different correlations for the evaluation of the heat transfer coefficient. Previous contributions have already described the model used, the methodology employed in the numerical studies, and the facility used for carrying out the experiments. A description of the heat exchangers employed in the experiment is also included. The correlations studied have been for both evaporation and condensation. They

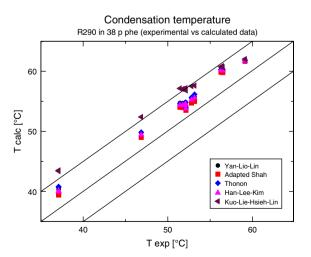


Fig. 10. Experimental results versus numerical results.

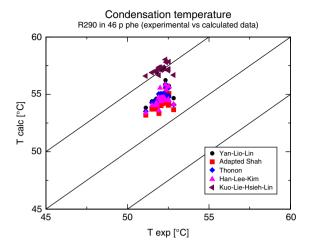


Fig. 11. Experimental results versus numerical results.

have been described in some detail and compared by taking into account the ranges of heat and mass flux studied in the experiments. In the case of evaporation, three well-known correlations have been studied and compared with the Cooper correlation and two correlations traditionally applied to fin and tube heat exchangers have been adapted by the authors to plate heat exchangers. The good results obtained with the Cooper correlation lead to the conclusion that nucleate boiling plays an important role in the test cases studied in this work. As far as the condensation case is concerned, five correlations have been studied and the results obtained make them quite appealing for the analysis and characterisation of the behaviour of this sort of heat exchanger.

Again, the use of the evaporation and condensation temperatures as design parameters has been demonstrated to be a good idea as they are more sensitive to misleading variations of the heat transfer coefficient than other parameters such as the COP or the refrigeration and the heating capacities. It should be pointed out that the correlations described in this paper have been applied to model particular plate heat exchangers working with R-22 and R-290, although many of them have been developed for different refrigerants, geometries, and flow conditions.

Acknowledgements

This research has been partially financed by the following bodies: Fundación Séneca (CARM), project 00693/PPC/04 and Ministerio de Educación y Ciencia (MEC), project DPI2005-09262-C02-02.

The authors would like to acknowledge the experimental work carried out by Javier Blanco at the Universidad Politécnica de Valencia.

The authors also wish to thank Ms Juana Mari Belchí and Ms Neasa Conroy for assistance with the English translation.

References

- R.K. Shah, A.S. Wanniarachchi, Plate Heat Exchanger Design Theory, von Karman Institute of Fluid Dynamics, 1991
- [2] J.R. García-Cascales, F. Vera-García, J.M. Corberán-Salvador, J. Gonzálvez-Maciá, D. Fuentes-Díaz, Assessment of boiling heat transfer correlations in the modelling of tube and fin heat exchangers. International Journal of Refrigeration, in press. doi:10.1016/j.ijrefrig.2007.01.006.
- [3] F. Vera-García, J.R. García-Cascales, J.M. Corberán-Salvador, J. Gonzálvez-Maciá, D. Fuentes-Díaz, Assessment of condensation heat transfer correlations in the modelling of fin and heat exchangers. International Journal of Refrigeration, in press. doi:10.1016/j.ijrefrig.2007.01.005.
- [4] J.M. Corberán, P. Fernández de Córdoba, J. Gonzálvez, F. Alias, Semiexplicit method for wall temperature linked equations (SEWTLE): a general finite-volume technique for the calculation of complex heat exchangers, Numerical Heat Transfer (2000) 37–59.
- [5] J.M. Corberán, J. Gonzálvez, P. Montes, R. Blasco, 'ART' a computer code to assist the design of refrigeration and A/C equipment, in: Nineth International Refrigeration and Air Conditioning Conference, Purdue, 2002.
- [6] M. Gradeck, M. Lebouché, Two-phase gas-liquid flow in horizontal corrugated channels, International Journal of Multiphase Flow 26 (2000) 435–443.
- [7] G. Kreissing, H.M. Müller-Steinhagen, Frictional pressure drop for gas/liquid two-phase flow in plate heat exchangers, Heat Transfer Engineering 13 (1992) 42–52.
- [8] C. Tribbe, H.M. Müller-Steinhagen, Gas/liquid flow in plateand-frame heat exchangers-part i: pressure drop measurements, Heat Transfer Engineering 22 (2001) 5-11.
- [9] C. Tribbe, H.M. Müller-Steinhagen, Gas/liquid flow in plateand-frame heat exchangers-part ii: two-phase multiplier and flow pattern analysis, Heat Transfer Engineering 22 (2001) 12-21.
- [10] P. Vlasogiannis, G. Karagiannis, P. Argyropoulos, V. Bontozoglou, Air-water two-phase flow and heat transfer in a plate heat exchanger, International Journal of Multiphase Flow 28 (2002) 757-772.
- [11] Y.Y. Hsieh, L.J. Chiang, T.F. Lin, Subcooled flow boiling heat transfer of R134a and the associated bubble characteristics in a vertical plate heat exchanger, International Journal of Heat and Mass Transfer 45 (2002) 1792–1806.
- [12] G.A. Longo, A. Gasparella, R. Sartori, Experimental heat transfer coefficient during refrigerant vaporisation and condensation inside herringbone-type plate heat exchangers with enhanced surfaces, International Journal of Heat and Mass Transfer 47 (2004) 4124–4136.
- [13] R.A. Troupe, J.C. Morgan, J. Priffiti, The plate heater versatile chemical engineering tool, Chemical Engineering Progress 56 (1960) 124–128.
- [14] A. Muley, R.M. Manglik, Experimental study of turbulent flow heat transfer and pressure drop in a plate heat exchanger with chevron plates, Journal of Heat Transfer, ASME 121 (1999) 110–117.
- [15] A. Muley, R.M. Manglik, H.M. Metwally, Enhanced heat transfer characteristics of viscous liquid flows in a chevron plate heat exchanger, Journal of Heat Transfer, ASME 121 (1999) 1011–1017.

- [16] Z.H. Ayub, Plate heat exchanger literature survey and new heat transfer and pressure drop correlations for refrigerant evaporators, Heat Transfer Engineering 24 (2003) 3–16.
- [17] H. Kumar, The plate heat exchanger: construction and design, Institute of Chemical Engineering Symposium Series 86 (1984) 1275–1288.
- [18] R.L. Heavner, H. Kumar, A.S. Wanniarachchi, Performance of an industrial heat exchanger: effect of chevron angle, in: AIChE Symposium Series, vol. 89, AIChE, New York, 1993, pp. 262–267.
- [19] A.S. Wanniarachchi, U. Ratnam, B.E. Tilton, K. Dutta-Roy, Approximate correlations for chevron-type plate heat exchangers, in: Proceedings of the 30th National Heat Transfer Conference, vol. 12, HTD, ASME-vol. 314, New York, 1995, pp. 145—151.
- [20] A. Muley, Heat Transfer and Pressure Drop in Plate Heat Exchangers, Ph.D. thesis, Dept. Mechanical, Industrial and Nuclear Engineering, Div. Graduate Studies and Research, University of Cincinnati, UNI Number: 9804592, 1997.
- [21] J. Claesson, Thermal and hydraulic characteristic of brazed plate heat exchangers-part i: review of single-phase and two-phase adiabatic and flow boiling characteristics, in: ASHRAE Transactions Symposia, 2005.
- [22] J. Claesson, Thermal and Hydraulic Performance of Compact Brazed Plate Heat Exchangers Operating as Evaporators in Domestic Heat Pumps, Ph.D. thesis, KTH Energy Technology, 2004.
- [23] R. Bogaert, A. Bölcs, Global performance of a prototype brazed plate heat exchanger in a large Reynolds number range, Experimental Heat Transfer 8 (1995) 293–311.
- [24] H. Martin, A theoretical approach to predict the performance of chevron-type plate heat exchangers, Chemical Engineering Process 35 (1996) 301–310.
- [25] D. Chisholm, A.S. Wanniarachchi, Plate heat exchangers: plate selection and arrangement, in: Presented at AIChE Meeting, Orlando, Florida, March 18–22, 1990.
- [26] D. Chisholm, A.S. Wanniarachchi, Layout of plate heat exchangers, in: ASME/JSME Thermal Engineering Proceedings, vol. 4, ASME, New York, 1991, pp. 433–438.
- [27] W.W. Focke, J. Zacahriades, I. Oliver, The effect of the corrugation inclination angle on the thermohydraulic performance of plate heat exchangers, International Journal of Heat and Mass Transfer 28 (1985) 1469—1479.
- [28] Y.S. Kim, An Experimental Study on Evaporation Heat Transfer Characteristics and Pressure Drop in Plate Heat Exchanger, M.S. thesis, Yonsei University, 1999.
- [29] V. Gnielinski, Forced convection in ducts, in: E.U. Schlunder (Ed.), Heat Exchanger Design Handbook, Hemisphere Publishig Corp., Washington, DC, 1983 (2, Section 2.5.1).
- [30] Marvillet, Welded plate heat exchangers as refrigerants dry-ex evaporator, in: Design and Operation of Heat Exchangers, Springer-Verlag, 1992, pp. 255–268.
- [31] D. Sterner, B. Sundén, Performance of plate heat exchangers for evaporation of ammonia, Heat Transfer Engineering 27 (2006) 45–55
- [32] C.C. Thonon, R. Vidil, C. Marvillet, Recent research and developments in plate heat exchangers, Journal of Enhanced Heat Transfer 2 (1995) 149—155.
- [33] J. Claesson, B. Palm, Boiling mechanism in a small compact brazed plate heat exchanger (cbe) determined by using

- thermochromic liquid crystal (tlc), in: 20th International Congress of Refrigeration, IIR/IIF, Sydney, 1999.
- [34] D.H. Han, K.J. Lee, Y.H. Kim, Experiments on characteristics of evaporation of R410a in brazed plate heat exchangers with different geometric configurations, Applied Thermal Engineering 23 (2003) 1209—1225.
- [35] O. Pelletier, B. Palm, Condensation and boiling of hydrocarbons in small plate heat exchangers, Nordiske kôleogvarmepumpedager, Reykavik, Island, June 19–22, 1997.
- [36] G. Boccardi, G.P. Celata, M. Cumo, The use of new refrigerants in compact heat exchangers for the refrigeration industry, Heat Transfer Engineering 21 (2000) 53–62.
- [37] Y.Y. Yan, T.F. Lin, Evaporation heat transfer and pressure drop of refrigerant R134a in a plate heat exchanger, Transaction of the ASME, Journal of Heat Transfer 121 (1999) 118–127.
- [38] R.L. Webb, J.W. Paek, Letter to the editor, International Journal of Heat and Mass Transfer 46 (2003) 1111–1112.
- [39] Y.Y. Yan, T.F. Lin, Letter to the editor, International Journal of Heat and Mass Transfer 26 (2003) 1112–1113.
- [40] Y.Y. Hsieh, T.F. Lin, Saturated flow boiling heat transfer and pressure drop of refrigerant R410a in a vertical plate heat exchanger, International Journal of Heat and Mass Transfer 45 (2002) 1033—1044.
- [41] C.C. Thonon, A. Feldman, L. Margat, C. Marvillet, Transition from nucleate boiling to convective boiling in compact heat exchangers, International Journal of Refrigeration 20 (1997) 592–597
- [42] S.S. Kutateladze, Boiling heat transfer, International Journal of Heat and Mass Transfer 4 (1961) 3-45.
- [43] M.G. Cooper, Heat flow rates in saturated nucleate pool boiling, Advances in Heat Transfer 16 (1984) 157–239.
- [44] B. Thonon, A. Bontemps, Condensation of pure and mixture of hydrocarbons in a compact heat exchanger: experiments and modelling, Heat Transfer Engineering 23 (2002) 3–17.
- [45] Y.Y. Yan, H.C. Lio, T.F. Lin, Condensation heat transfer and pressure drop of refrigerant R134a in a plate heat exchanger, International Journal of Heat and Mass Transfer 42 (1999) 993–1006.
- [46] R. Würfel, N. Ostrowski, Experimental investigations of heat transfer and pressure drop during the condensation process within plate heat exchangers of the herringbone type, International Journal of Thermal Sciences 43 (2004) 59–68.
- [47] W.S. Kuo, Y.M. Lie, Y.Y. Hsieh, T.F. Lin, Condensation heat transfer and pressure drop of refrigerant R410a flow in a vertical plate heat exchanger, International Journal of Heat and Mass Transfer 48 (2005) 5205-5220.
- [48] D.H. Han, K.J. Lee, Y.H. Kim, The characteristics of condensation in brazed plate heat exchangers with different chevron angles, Journal of the Korean Physical Society 43 (2003).
- [49] M.M. Shah, A general correlation for heat transfer during film condensation inside pipes, International Journal of Heat and Mass Transfer 22 (1979) 547–556.
- [50] Y.Y. Hsieh, Y.M. Lie, T.F. Lin, Condensation heat transfer and pressure drop of refrigerant R-410a in a vertical plate heat exchanger, in: Third International Symposium on Two-Phase Flow Modelling and Experimentation, vol. 1, Pisa, Italy, September 22–24, 2004.
- [51] J.C. Chen, A correlation for boiling heat transfer to saturated fluids in convective flow, Industrial and Engineering Chemistry Process Design and Development 5 (1966) 322–329.